
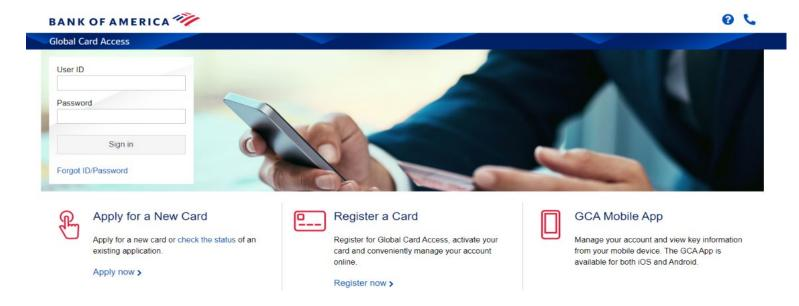
## How to change the PIN on a P-card

You can change the PIN number on your p-card online by logging in to Global Card Access. You will need the three-digit security code on the back of the card and your current PIN.

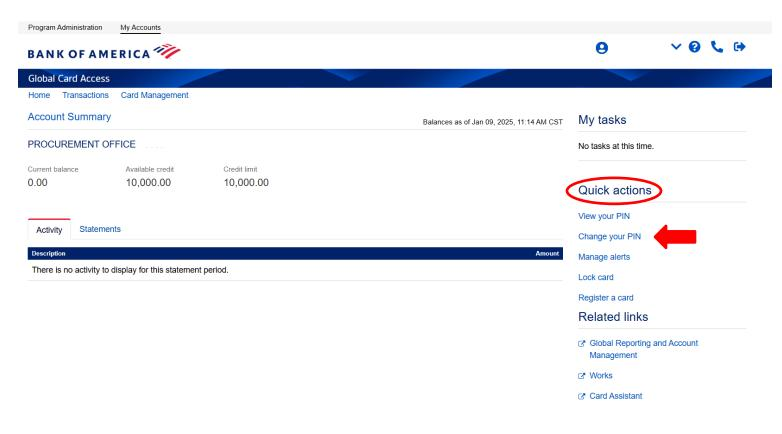
- 1. Visit Cardinal Apps <a href="https://myapps.microsoft.com/">https://myapps.microsoft.com/</a>
- 2. Log In
- 3. Click on the 'GRAM/P-Card Management' app under UIW Apps



4. Log in to Bank of America Global Card Access



5. Under 'Quick Actions' click on 'Change your PIN'



- 6. Enter the information requested in all fields.
  - o If you do not know your current PIN, click on 'Forgot your PIN?' to access the information.
- 7. Then click save.

